

COVID-19: Data Update for Leicestershire

Period 10 November 2021 to 16 November 2021

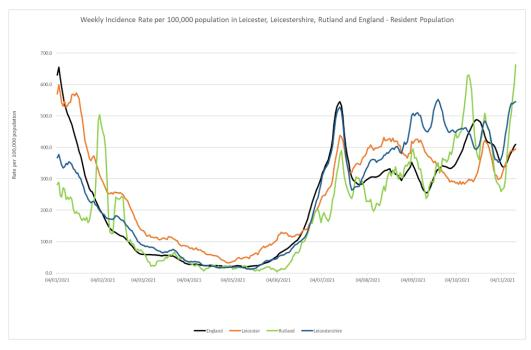
Headline Summary

1. Position Statement from the Director of Public Health for Leicestershire

Rates continue to increase across the county with a 24% increase compared to the previous seven day period. Higher rates are witnessed amongst primary and secondary school age children with cases flowing through to the older population, expected continued high rates from now until Christmas.

2. Trend in Weekly Incidence Rate (All ages) – Leicester, Leicestershire, Rutland and England

- The national rate has increased from 404.2 (period 9th November to 15th November) to 409.5 per 100,000 population (period 10th November to 16th November). This latest rate reflects a percentage change increase of 20% compared to the previous 7 day period for England.
- The Leicestershire rate has increased from 543.7 (period 9th November to 15th November) to 545.5 per 100,000 population (period 10th November to 16th November). This latest rate reflects a percentage change increase of 24% compared to the previous 7 day period for Leicestershire. The rate in Leicestershire is higher than the national average.
- The rate for Leicester City stands at 394.3 per 100,000 population and is below the national average. The rate for Rutland stands at 662.1 per 100,000 population and is above the national average.

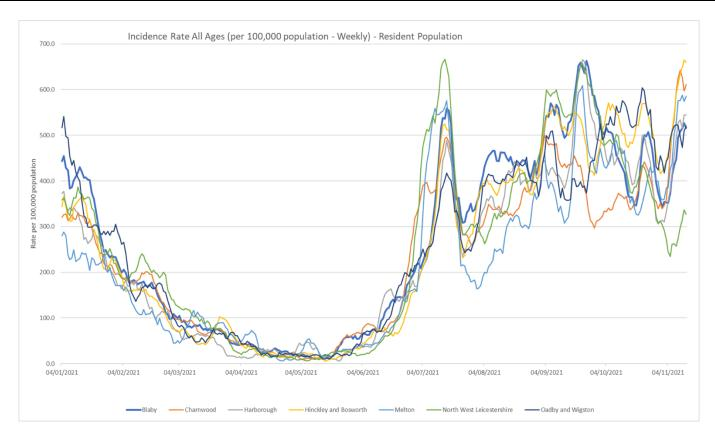


Source: PHE Power BI Line List

3. Trend in Weekly Incidence Rate (all ages) - Leicestershire Districts

H&B has the highest rate in the county (659.8 per 100,000, 750 cases), followed by Charnwood (611.4 per 100,000 population, 1,152 cases), Melton (585.7 per 100,000, 301 cases), Harborough (544.3 per 100,000, 520 cases), O&W (520.0 per 100,000, 298 cases), Blaby (515.9 per 100,000, 526 cases) and NWL (327.3 per 100,000 population, 343 cases). Compared to the previous week, all districts have increased like nationally.

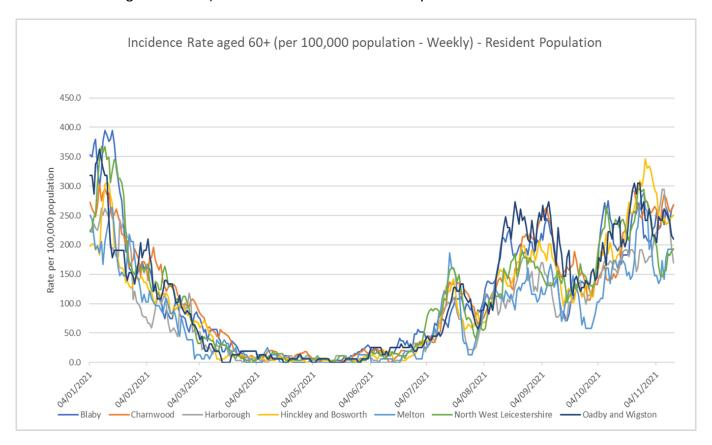
				Hinckley &		NW	Oadby and			
Indicator	Blaby	Charnwood	Harborough	Bosworth	Melton	Leicestershire	Wigston	Leicestershire	Rutland	England
Weekly incidence rate per 100,000 population (All Ages)	515.9	611.4	544.3	659.8	585.7	327.3	520.0	545.5	662.1	409.5
Weekly count of cases (All Ages)	526	1152	520	750	301	343	298	3890	268	231584
Percentage change in cases from previous 7 days (All Ages)	25%	20%	31%	30%	34%	25%	2%	24%	123%	20%
Weekly incidence rate per 100,000 population (60+)	267.9	268.0	169.4	250.4	192.5	192.9	209.9	229.0	176.6	172.5
Weekly count of cases (60+)	72	119	46	81	30	53	33	434	23	1526



Source: PHE Power BI Line Lists

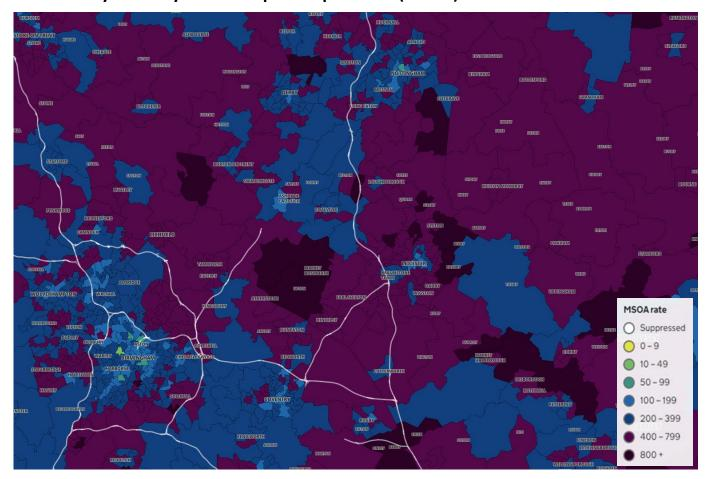
4. Trend in Weekly Incidence Rate (60+) – Leicestershire Districts

• The data for 60+ population show the rate for Leicestershire is 229.0 per 100,000 population, higher than the national rate of 172.5 per 100,000 population. Charnwood has the highest rate in the county (268.0 per 100,000 population, 119 cases) followed by Blaby (267.9, 72 cases), H&B (250.4, 81 cases), O&W (209.9, 33 cases), NWL (192.9, 53 cases), Melton (192.5, 30 cases) and Harborough (169.4, 46 cases). Compared to the previous week, most districts (apart from Harborough and O&W) have increased unlike nationally.



Source: PHE Power BI Line Lists

5. Weekly Cases by Middle Super Output Area (MSOA)



Source: PHE Coronavirus (COVID-19) in the UK Dashboard



If you require information contained in this leaflet in another version e.g. large print, Braille, tape or alternative language please telephone: 0116 305 6803, Fax: 0116 305 7271 or Minicom: 0116 305 6160.

જો આપ આ માહિતી આપની ભાષામાં સમજવામાં થોડી મદદ ઇચ્છતાં હો તો 0116 305 6803 નંબર પર ફોન કરશો અને અમે આપને મદદ કરવા વ્યવસ્થા કરીશું.

ਜੇਕਰ ਤੁਹਾਨੂੰ ਇਸ ਜਾਣਕਾਰੀ ਨੂੰ ਸਮਝਣ ਵਿਚ ਕੁਝ ਮਦਦ ਚਾਹੀਦੀ ਹੈ ਤਾਂ ਕਿਰਪਾ ਕਰਕੇ 0116 305 6803 ਨੰਬਰ ਤੇ ਫ਼ੋਨ ਕਰੋ ਅਤੇ ਅਸੀਂ ਤੁਹਾਡੀ ਮਦਦ ਲਈ ਕਿਸੇ ਦਾ ਪਬੰਧ ਕਰ ਦਵਾਂਗੇ।

এই তথ্য নিজের ভাষায় বুঝার জন্য আপনার যদি কোন সাহায্যের প্রয়োজন হয়, তবে 0116 305 6803 এই নম্বরে ফোন করলে আমরা উপযুক্ত ব্যক্তির ব্যবস্থা করবো।

假如閣下需要幫助,用你的語言去明白這些資訊, 請致電 0116 305 6803, 我們會安排有關人員為你 提供幫助。

Jeżeli potrzebujesz pomocy w zrozumieniu tej informacji w Twoim języku, zadzwoń pod numer 0116 305 6803, a my Ci dopomożemy.

22 November 2021

Business Intelligence Service Chief Executive's Department Leicestershire County Council County Hall, Glenfield Leicester LE3 8RA

Tel 0116 305 6059

Email: <u>Kajal.lad@leics.gov.uk</u>

Produced by the Business Intelligence Service at Leicestershire County Council.

Whilst every effort has been made to ensure the accuracy of the information contained within this report, Leicestershire County Council cannot be held responsible for any errors or omission relating to the data contained within the report.